

# **Smart Solar Charge Controller**

SR-SL2410/SR-SL2420






















#### **Main features**

- 1. The design of IP68 waterproof level and aluminum shell helps effectively prevent erosion.
- 2. 12 V/24 V system voltage.
- 3. LED numeric display and waterproof keys are easy to use.
- 4. An upgraded 3-stage PWM charging algorithm applies an equalizing charge to the battery every week, effectively preventing the battery from non-equalization and sulfuration and therefore extending the battery's service life.
- 5. Up to 5 load working modes facilitate the product's application to different types of road lamps and monitoring devices.
- 6. Charging program options are available for sealed, GEL and flooded lead-acid batteries and ternary-material lithium and lithium iron phosphate batteries.
- 7. An external temperature sensor helps deliver high-precision temperature compensation.
- 8. Parameter settings of power-down saving functions eliminate the trouble of repeated settings, making operation easy and convenient.
- 9. Various kinds of state indicators.
- 10. Overcharge, over-discharge and overload protection, as well as short-circuit and reverse-connection protection.
- 11. TVS lighting protection.

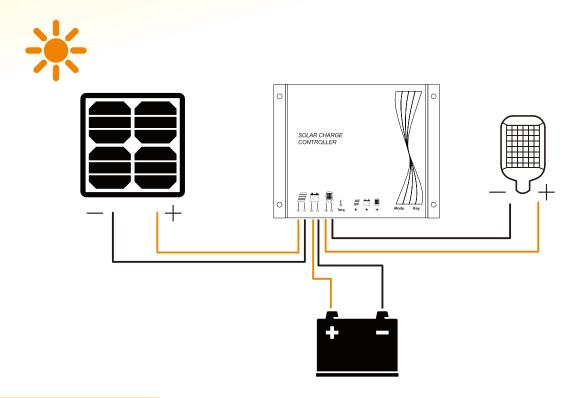
## **Product Picture**



### **Product Detail**



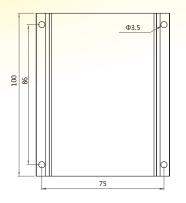
### Wiring diagram is as below

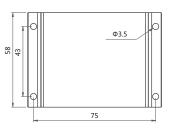


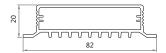
### **Status Indication**

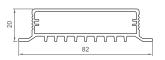
LED lamp	Indications	Status	Functions	
	Charging	Steady on	Solar panel of voltage	
		Steady off	Solar panel of no voltage	
		Slow flashing	Charging in process	
		Quick flashing	System over voltage	
<b></b>	Battery	Steady on	Normal battery function	
		Steady off	Battery not connected	
		Slow flashing	Battery under voltage	
		Quick flashing	Battery over discharged	
	Load	Steady on	Load turned on	
		Steady off	Load turned off	
		Slow flashing	Overload protection	
		Quick flashing	Short-circuit protection	

### **Installation Dimension**









The size of SR-SL20A is as follows :  $Boundary\ dimension: 82\times100\times20(mm)$   $Installation\ dimension: 86\times75(mm)$   $Installation\ aperture: 3.5(mm)$ 

The size of SR-SL10A is as follows : Boundary dimension :  $82 \times 58 \times 20 (mm)$  Installation dimension :  $43 \times 75 (mm)$  Installation aperture : 3.5 (mm)

### **The Parameters**

Battery type	Sealed	GEL	Flooded	Ternary-material lithium	Lithium iron phosphate		
System current	10A;20A						
No-load loss	10mA/12V;13mA/24V						
Solar energy input voltage	< 55V						
System voltage	12V/24V Auto	12V/24V Auto	12V/24V Auto <sup>3</sup>	and 4 strings: 12 V system 7 strings: 24 V system	n 4 strings: 12 V system 8 strings: 24V system		
Overvoltage protection	17.0V	17.0V	17.0V	4.2V*N+2.0V	3.65V*N+2.0V		
Equalizing charging voltage	14.6V	_	14.8V				
Boost charging voltage	14.4V	14.2V	14.6V	_	_		
Floating charging voltage	13.8V	13.8V	13.8V	_	_		
Overcharge voltage	_	_	_	4.2V*N	3.65V*N		
Overcharge recovery	—	—	_	3.9V*N	3.4V*N		
Boost charging recovery voltage	13.2V	13.2V	13.2V	—	_		
Over-discharge recovery voltage	12.5V	12.5V	12.5V	3.3V*N	3.0V*N		
Undervoltage	12.0V	12.0V	12.0V	3.2V*N	2.8*N		
Over-discharge voltage	11.0V	11.0V	11.0V	3.0V*N	2.5V*N		
Temperature compensation	-4.0mv/°C/2V	-4.0mv/°C/2V	-4.0mv/°C/2V	—	_		
Equalizing charging duration	1hour	—	1hour	_	—		
Boost charging duration	4hours	4hours	4hours	_	—		
Light controlled voltage	Light controlled on 5 V, light controlled off 6 V						
Light control judgment time	1min						
Overload and short-circuit protection	1.25 times of rated current: 30 s; 1.5 times of rated current: 5 s of overload protection;  Over 3 times of rated current: short-circuit protection.						
Operating temperature	-35℃ to +65℃;						
Protection degree	IP68						
Weight	140ց	j(10A)	300g(20A)				
Dimensions	82×58×20	)(mm)/10A	82×100×20(mm)/20A				

For the above parameters, the ambient temperature is 12 °C, the system voltage is 12 V, and the lithium battery parameters are single-piece ones.